Seamless Mobile Communications for mHealth

Gemma Power, Eileen Dillon, Frances Cleary
Telecommunications Software and Systems Group
Waterford Institute of Technology
Waterford, Ireland
{gpower, edillon, fcleary}@tssg.org

Abstract—There is a growing trend in the health domain to incorporate Smartphones and other wireless technologies to provide more efficient, cost effective, and higher quality healthcare. With newer more sophisticated mobile devices for example, Smartphones this is an escalating practice. To date the use of mobile phone technology in the healthcare domain (mHealth) has been limited to uses such as disseminating information. However, mHealth is beginning to include software and data applications based on mobile devices and technologies. This movement is largely due to the advent of newer technologies associated with Smartphones. Some Smartphones can now be considered to be intelligent sensors with sensing capabilities such as GPS location, proximity and accelerometers. This paper examines the use of such technology in providing seamless mobile communications for mHealth.

Keywords- mHealth; Smartphone; Mobile Wireless Sensor Network., Seamless Mobility

I. INTRODUCTION

As technology evolves everyday devices like mobile phones and in particular Smartphones develop more novel and innovative uses in the area of mHealth [1]. This trend has experienced a movement due to the advent of newer technologies largely associated with Smartphones [2]. Some Smartphones can now be considered to be intelligent sensors with sensing capabilities such as GPS location, proximity and accelerometers [3]. Along with the availability of "super" powered processors [4] these Smartphones also possess the ability to aggregate and utilize the sensed data in a novel manner. A crucial area that mHealth must address is the optimization of data transfer over disparate networks. In this paper the authors describe how the FP7 PERIMETER project [5] makes use of such a mobile wireless sensor network (MWSN) [6] to ensure sensitive health related information can be transferred in a seamless and timely fashion across different selected high quality network connections. This paper is broken down into seven sections. This introduction serves as the first. Section two the architecture section, examines the underlying architectural components developed and deployed. The third section details the mHealth Mobile Wireless Sensor Network concept. Section four, examines the technological choices made with regard to algorithms to support the system. The fifth section focuses on describing PERIMETER's Health use case to validate the system. The sixth and concluding section also examines the Future Work to be carried out.

II. PERIMETER MIDDLEWARE ARCHITECTURE

The PERIMETER middleware provides a new paradigm for seamless mobility across network connections. This model considers the user, and their needs, as being of utmost importance when using a service or application on their mobile device, and provides them with the network connection that best meets with their specific needs. If their current network does not meet their expectations, they are seamlessly transferred to another, without any interruption to their service or manual interaction from their side.

The mHealth MWSN system architecture is established around the PERIMETER middleware architecture which is based on the traditional layered architecture approach. There are two types of PERIMETER hardware nodes, the PERIMETER Terminal which is a mobile handheld device with certain resource restrictions for example, storage space and a Support Node which has no resource restrictions for example, a server or laptop.

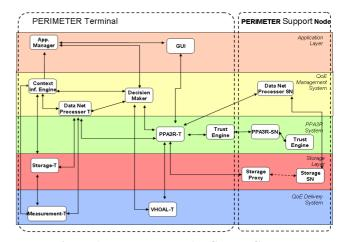


Figure 1 PERIMETER ARCHITECTURE

The architecture depicted in Figure 1 permits users to experience seamless connectivity while on the move. The PERIMETER components include;

- 1. The Application Layer consisting of the Graphical User Interface (GUI) and Application Manager which provides the user with an intuitive interface to the entire PERIMETER system.
- 2. The Context Inference Engine (CIE), further detailed in Section IV, collects raw source data, such as

- geographical location and network information, and infers high level context information from this.
- 3. The Data Network Processor (DNP) processes information relevant for making a decision about how satisfactory the current connection is for the user based on their context (from the CIE) and other contributing factors, as will be discussed Section IV.
- The Decision Maker component decides whether a network switch is required based on information from the DNP and CIE. It also decides which network should be connected to.
- The Privacy Preserving Authentication, Authorization, Accounting and Reputation (PPA3R) provides identity management, anonymisation and pseudonimization
- 6. The Trust Engine (TE) performs computations on data processed in the PERIMETER system, assigning trust and reputation values as appropriate.
- Vertical Handover Abstraction Layer (VHOAL) and Measurements are charged with the task of seamless switching of networks.
- 8. The Storage Layer takes care of storing and retrieving local and historical information using a peer-to-peer approach.

The interaction of these components provides a comprehensive architecture upon which the premise of the PERIMETER mobile wireless sensor network is built. The next sections describe the functionalities of this system.

III. MHEALTH MOBILE WIRELESS SENSOR NETWORK

The promise of an omnipresent, seamless and reliable connection requires that the same set of services should be available at home, in the office or on the move, on a wide range of terminals including Smartphones, PDAs and laptops. As the number of wireless access networks and technologies that users can connect to grow, their effective management becomes increasingly important. From the user perspective, this includes the need for protocols and algorithms that make the best use of multiple operators and multiple accesses, to attain consistent connections of adequate quality at the lowest cost. Of course this must be achieved without compromising privacy, quality or security.

The PERIMETER MWSN system currently runs on platforms with the Google Android operating system [7] installed, users run the middleware on mobile devices such as the Nexus one Smartphone [4]. Using data sensed from the Smartphone regarding geographical location, available networks and preceding user's feedback, the PERIMETER middleware uses complex aggregation algorithms described in section IV to quantify context and the quality of the users' mobile session on a particular network. Figure 2 depicts the mobile wireless sensor network layout of the system, several mobile devices running PERIMETER send and receive information and in parallel the system executes algorithms on the gathered data.

Two factors, Quality of Service (QoS) and Quality of Experience (QoE) are extremely important for PERIMETER

to attain its objective of seamless mobility across network connections.

QoS is a measurable technical concept which can be understood in terms of networks and networks metrics [8]. It is a quantification of performance from the network perspective, including factors such as congestion, packet loss, jitter and delay peaks. QoE, on the other hand, is the overall performance of a system from the point of view of the users. QoE relates to the end-to-end performance of a service and how this service meets with the expectations of its users [9]. From the point of view of the user, QoE is the only measure that actually counts to the user of a service.

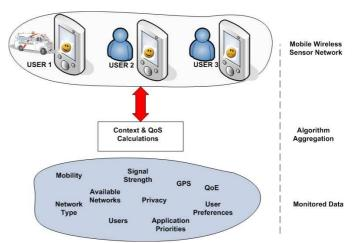


Figure 2 Mobile Wireless Sensor Network

Figure 2 depicts PERIMETER's MWSN where data is collected aggregated and disseminated over the PERIMETER MWSN.

QoE can be regarded as a concept which comprises all the elements of a user's perception of a network and its performance. In reality, though QoS is well defined [10], it is only a subset of what comprises QoE for the user. A major cause of a user's dissatisfaction with a service is due to issues related to QoE. Service providers must be proactive, and devise strategies to model, measure and ultimately improve QoE for their users.

To provide good QoE, the objectives of QoS have to be met and linked to the measure of QoE .However, other factors need to be taken into account to model and ultimately measure the QoE of a service.

QoE is extremely important where a service or application must attain certain standards such as those used by medical personnel, for the optimal transfer and integrity of medical records over disparate Networks.

The next section details how PERIMETER addresses the challenging QoE thematic research and the algorithms used by PERIMETER's framework to determine QoE

IV. ALGORITHM CALCULATIONS

This section describes PERIMETER's QoE framework and the algorithms employed to support the definition, modelling and measurement of QoE.

PERIMETER determines QoE on a per service, or application, basis. This is due to the fact that different services have different QoS factors associated with them, and have different user perceptions of quality. Thus, PERIMETER defines QoE per Classes of Services (COS) [11].

QoS factors are measured in PERIMETER using the Measurements component. This component provides quantifiable QoS information (such as packet-loss and one-way delay-jitter, which have a significant impact on QoE [12]) to the DNP component, responsible for QoE determination.

In order to quantify the subjective factors related to QoE, PERIMETER uses the Absolute Category Rating (ACR) system [13]. With ACR, different scores, ranging from 1-5 are used as follows: Excellent = 5; Good = 4; Fair = 3; Poor = 2; Bad = 1. These scores are used to measure less quantifiable aspects of QoE, and by assigning different weighting factors to these aspects, a Mean Opinion Score (MOS) can be computed







Figure 4 Rate QoE

The less quantifiable aspects of QoE for PERIMETER include the following:

- User Preferences: The PERIMETER GUI allows the user
 to specify preferences for different applications on their
 mobile device. These preferences, shown in Figure 3,
 include: Cost, Battery Life, Security and Quality Level.
 PERIMETER users have the option to utilize a default
 preference set if they prefer, which assigns the same
 (configurable) preferences to all the users' applications.
- User Feedback: The PERIMETER user is enabled to provide feedback to the system as to what they perceive their quality to be. The Rate Experience screen in the GUI, see Figure 4, allows the user to rate their experience following the ACR scoring structure. To make the GUI as intuitive as possible, the user is presented with a smiley metaphor for each ACR score.
- Feedback from other PERIMETER users: The past experiences and QoE calculations of other PERIMETER users on various network connections is also factored into the calculation of the QoE on PERIMETER.

The IQX hypothesis model [14] is used to correlate the QoS factors with the MOS value in PERIMETER. This model,

shown in (1), defines QoE as a MOS metric and P_{loss} as the QoS. The parameters α , β and γ are equation parameters and are unique to each user. The QoE estimation algorithm is a training algorithm. Therefore, parameters are tuned by extensive testing (usability and Living Labs [15] as the system matures and more feedback is gathered from the current, and other, PERIMETER users.

$$\frac{\partial QoE}{\partial p_{loss}} = -\beta \cdot (QoE - \gamma) \Rightarrow QoE = \alpha \cdot e^{-\beta \cdot p_{loss}} + \gamma (1)$$

The computed QoE is correlated in a QoE Descriptor (QoED) in the system. A trust and reputation algorithm, from the Trust Engine, filters them, assigning a certain weight to each of them. The final QoED is calculated from a weighted sum of the other user's QoEDs and the QoED calculated from the IQX model.

The computation of the QoEDs is triggered by a number of events in PERIMETER including the degradation of the current network, feedback from the user, changes to the running application's state and the discovery of a network that better meets the user's preferences and ultimately QoE.

The QoEDs are passed to the Decision Maker (DM) in PERIMETER. The DM component decides whether a network switch is required. The DM receives contextual information from the CIE to aid this decision.

The CIE gathers raw source data, using sensors on the user's mobile device. Context is any information that can be used to characterize the situation of an entity [16], where an entity is any person, place, or object that is considered relevant to the interaction between a user and an application, including the user and the application themselves. The CIE gathers information related to the user's geographical information, current and accessible network connections and application in use. Context inference is applied to the gathered data, and concluding useful intelligent information is derived from this [17]. For example, inference and formulae are applied to the geographical information to determine the current location of the user, their speed of movement, their localization and expected direction of movement.

The DM uses the QoED and inferred context information to analyze if a network switch should be initiated. If a decision is made to switch, the VHOAL component provides fast intertechnology handover while minimally affecting the performance of the application under use.

The next section provides an overview of the way in which the technology of PERIMETER's QoE framework is applied to an mHealth situation.

V. PERIMETERS HEALTH SCENARIO

To demonstrate the operational aspects of the PERIMETER mobile wireless sensor network, it was agreed within the project to adopt a user centric scenario based approach. The following health related scenario, depicted in Figure 5, was defined and modified to convey the QoE and wireless mobile sensor network innovations arising from PERIMETER.

Yvette is a nurse and she witnesses a man having a motorbike accident. Yvette immediately calls 911 from her mobile device. Since the injured man is conscious, the emergency control centre gives the advice that a PERIMETER aware video conference between Yvette's Smartphone and the emergency service will be established in order to get an initial diagnosis. Yvette receives a SMS from the hospital with a direct link that allows her to establish a video conference call with the emergency team. PERIMETER uses the Smartphone's location based sensors to identify Yvette's location and scans for connections which provide a secure and fast connection for the video call (Preferences already defined by Yvette). PERIMETER chooses to use an available WLAN hotspot close by that has good connection properties as reported by previous PERIMETER users. While the ambulance is on route to the hospital, high resolution X-ray images can be sent to the hospital, through the secure connection that has been established. When the ambulance is nearing the hospital, PERIMETER discovers a WiFi signal coming from the hospital WiFi base station. PERIMETER performs a handover for the video conference system to the Hospital WiFi connection with no interruption to the video conference.

As described above in the health scenario PERIMETER devises multi-operator multi-access end-to-end solutions that are transparent to the user and easy to manage. This is ensured by extensive usability testing and code refactoring aspect of the project where end users were heavily involved in the layout and design of the PERIMETER GUI.

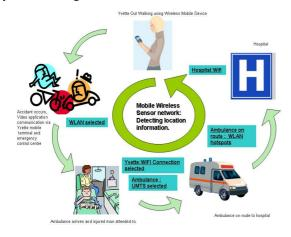


Figure 5 Health Care Scenario

VI. FUTURE WORK & CONCLUSION

The authors have demonstrated how the innovative aspects of PERIMETER are applied to scenarios involving mHealth and in particular emergency situations to provide seamless mobile communications.

The PERIMETER project is entering Phase 2 of their development – in their iterative cyclic approach more Living

Labs involvement is planned. This will see the maturation and tuning of the QoE algorithms as further testing is carried out. Scenarios such as the emergency one described in section V will be further investigated where users will have the ability to over-ride default preferences to ensure the highest quality of

Another area of future work is the further exploitation of the information gathered through the MWSN and processed by the CIE in the determination of best emergency routes, with regard to the maximum connections, for ambulances will be examined.

ACKNOWLEDGMENTS

This research activity is funded under the EU ICT FP7 project, PERIMETER (Project No.: 224024).

REFERENCES

- http://www.unfoundation.org/global-issues/technology/mhealthreport.html
- [2] http://www.silicon.com/technology/mobile/2006/02/13/analysis-what-is-a-smart-phone-39156391/
- [3] http://www.htc.com/us/products/droid-eris-verizon

service in emergency situations is attained.

- [4] http://www.google.com/phone/static/en_US-nexusone_tech_specs.html
- [5] PERIMETER, User-centric Paradigm for Seamless Mobility in Future Internet, Available: http://www.ict-perimeter.eu/
- [6] Munir et al, "Mobile Wireless Sensor Network" 21st International conference on Advanced Information Networking And Applications May 2007
- [7] Google Android Operating System, Available http://www.android.com/
- [8] Nokia (2004) Quality of Experience (QoE) of mobile services: can it be measured and improved?. Telecom Services White Papers, Nokia, Inc, Finland
- [9] DSL Forum Technical Report TR-126, Triple-play Services Quality of Experience (QoE) Requirements, December 2006, Produced by Architecture & Transport Working Group.
- [10] The Third Generation Partnership Project (3GPP). Available: http://www.3gpp.org/
- [11] ITU-T: 'Recommendation Y.1541: Network Performance Objectives for IP-based services', 2002.
- [12] J. Shaikh, M. Fiedler and D. Collange, Quality of Experience from user and network perspectives, Annals of Telecommunications, Special Issue on QoE and socio-economic issues of network-based services.
- [13] International Telecommunication Union, P.800 Series P: "Telephone Transmission Quality", ITU-T Recommendation P.800 (08/96).
- [14] Hossfeld et al., Testing the IQX hypothesis for exponential interdependency between QoS and QoE of voice codecs iLBC and G.711, Proc. of 18th ITC Specialist Seminar on QoE, Karlskrona, Sweden, May 2008.livingl
- [15] M. Eriksson, V. Niitamo and S. Kulki, State-of-the-art in utilizing Living Labs approach to user-centric ICT innovation – a European approach, Centre for Distance-spanning Technology at Luleå University of Technology, 2005
- [16] A. Dey, D. Salber, G. Abowd, "A Conceptual Framework and a Toolkit for Supporting the Rapid Prototyping of Context-Aware Applications", Human-Computer Interaction Journal, Vol. 16, No. 2-4, pp. 97-166, October 2001
- [17] T. Strang, and C. Linnhoff-Popien, "A Context Modeling Survey", part of UbiComp 2004 - The Sixth International Conference on Ubiquitous Computing, Nottingham, UK, September 2004.